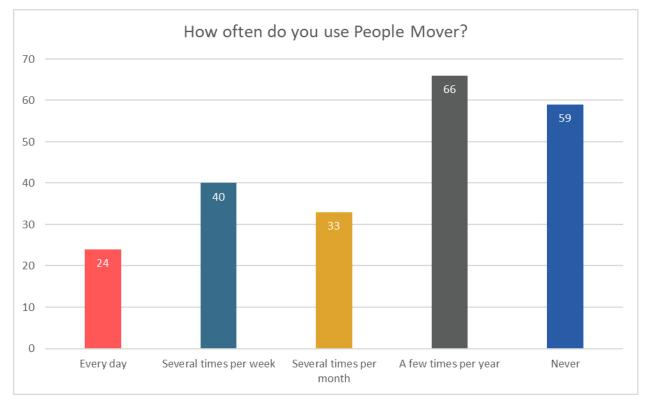
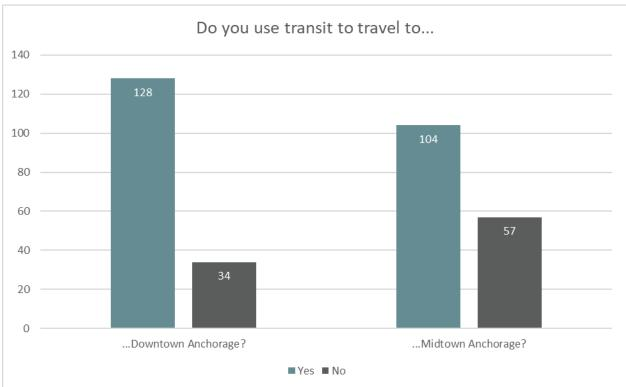
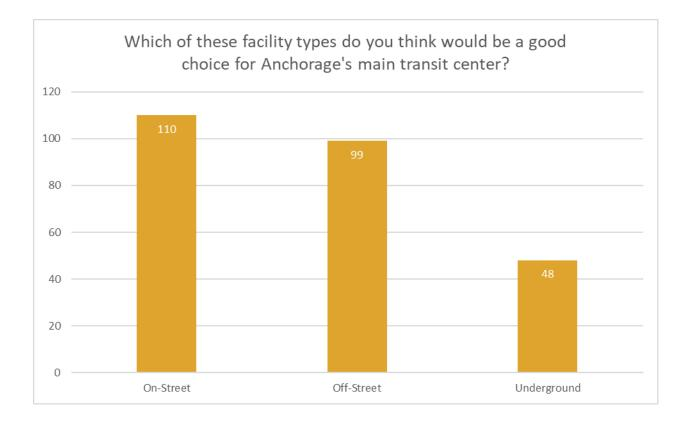
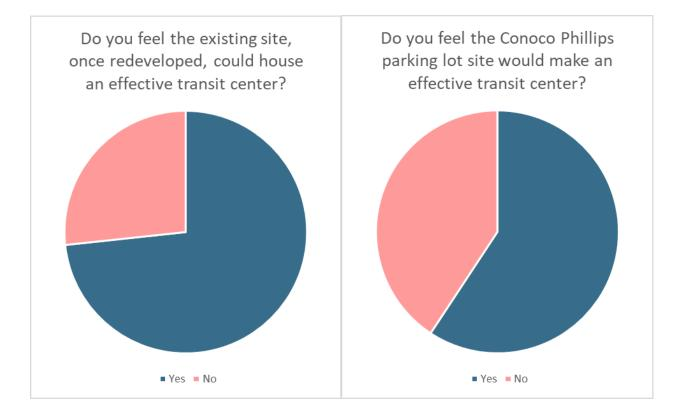
Results of the Anchorage Transit Center Survey

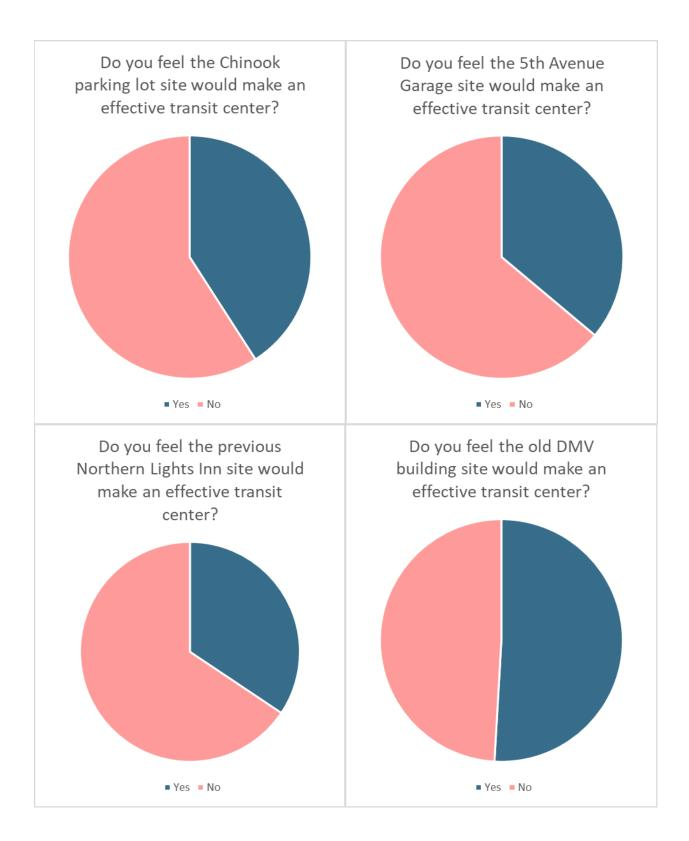
September 20, 2023 through October 20, 2023

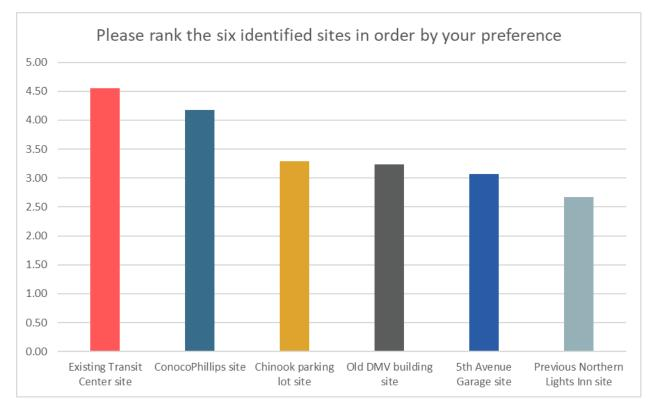












							Average
	1	2	3	4	5	6	Score
Existing Transit Center site	40.5%	24.2%	11.0%	7.0%	8.8%	8.4%	4.56
	92	55	25	16	20	19	
ConocoPhillips site	17.6%	26.9%	27.8%	15.4%	8.4%	4.0%	4.18
	40	61	63	35	19	9	
Chinook parking lot site	8.4%	15.9%	21.6%	22.9%	13.7%	17.6%	3.30
	19	36	49	52	31	40	
5th Avenue	5.3%	10.1%	20.7%	28.6%	20.7%	14.5%	3.07
Garage site	12	23	47	65	47	33	
Previous Northern Lights	8.4%	9.7%	6.2%	16.7%	33.9%	25.1%	2.67
Inn site	19	22	14	38	77	57	
Old DMV building site	19.8%	13.2%	12.8%	9.3%	14.5%	30.4%	3.23
	45	30	29	21	33	69	